

Manufacturers of Sewer Cleaning Equipment for Wastewater and Storm Drain Collection Systems



EQUIPMENT | TOOLS | ACCESSORIES

www.flexmax.com



TABLE OF CONTENTS

	ITEM	SECTION	PAGE #
	VAC-TRAP DEBRIS AND GRIT CATCHERS	1-6	1-2
	DEBRIS AND GRIT CATCHERS	7-11	3-4
R	FIBERGLASS POLE ACCESSORIES	12-15	4
(8)	FIBERGLASS POLE SETS	16-19	5
	MANHOLE CLEANING ACCESSORIES	20-22	6
	MAX-LIFE MANHOLE TOOLS	23-34	7-9
0	CONTINUOUS ROD, PARTS, TOOLS, & ACCESSORIES	35-46	10-12
Ð	HYDRAULIC ROOT CUTTERS	47	13
	HUBS	48	13
	SPECIAL TOOLS FOR SEPTIC USE	49	13
	SEWER GUIDE HOSES	50-53	14
	NOZZLE EXTENSIONS	54-62	15-16



TABLE OF CONTENTS

	ITEM	SECTION	PAGE #
00	CONTINUOUS ROD, PARTS, TOOLS AND ACCESSORIES	63-72	17-18
	SPECIAL SEWER RODDER ACCESSORIES	73-76	19-20
	SEWER RODDING EQUIPMENT & ACCESSORIES	77-79	21
	MAX-LIFE MUNICIPAL SEWER RODS	80-83	22
R	SEWER TOOLS FOR 5/16" & 3/8" RODS	84-105	23-29
Ø	SPECIAL TOOLS FOR LINED PIPE	106-111	30
O	SEWER TOOLS FOR 5/16" & 3/8" RODS	112-114	31
Se	CONTINUOUS ROD, PARTS, TOOLS AND ACCESSORIES	115-117	32
-	MANUAL 1/4" X 6' PLUMBERS RODS & TOOLS	118-121	33-34
	MAX-LIFE BUCKET MACHINES	122-127	35-38
	NOTES		36

www.flexmax.com



SEWER GLEANING TOOLS

The "Vac-Trap." A new Debris and grit Trap that connects to the end of your suction tubes replacing the crown nozzle.

Sitting at the bottom of the invert in the manhole, the Vac-Trap fills with debris as water is flowing through it. Once the trap is full, turn off the water. Turn on the vacuum pump and vacuum the contents, then repeat the process.

The Vac-Trap lets water flow downstream. Saves decanting time eliminating the need to run the vacuum pump continuously.

AVAILABLE IN SIZES FROM 6" TO 24"

PATENT PENDING



VAC-TRAP DEBRIS CATCHER

8" VACTOR	/ VAC-CON
VTV-6	6" PIPE
VTV-8	8" PIPE
VTV-10	10" PIPE
VTV-12	12" PIPE
VTV-15	15" PIPE
VTV-18	18" PIPE
VTV-24	24" PIPE

6" VACTOR ,	/ VAC-CON	
VTV6-6	6" PIPE	
VTV6-8	8" PIPE	
VTV6-10	10" PIPE	
VTV6-12	12 PIPE	
VTV6-15	15" PIPE	
VTV6-18	18" PIPE	
VTV6-24	24" PIPE	



VAC-TRAP DEBRIS CATCHER

8" CAMEL /	IRRIGATION
VTC-6	6" PIPE
VTC-8	8" PIPE
VTC-10	10" PIPE
VTC-12	12" PIPE
VTC-15	15" PIPE
VTC-18	18" PIPE
VTC-24	24" PIPE

6" CAMEL	/ IRRIGATION	
VTC6-6	6" PIPE	
VTC6-8	8" PIPE	
VTC6-10	10" PIPE	
VTC6-12	12" PIPE	
VTC6-15	15" PIPE	
VTC6-18	18" PIPE	
VTC6-24	24" PIPE	



VAC-TRAP DEBRIS CATCHER

8" AQUATEC	H	
VTA-6	6" PIPE	
VTA-8	8" PIPE	
VTA-10	10" PIPE	
VTA-12	12" PIPE	
VTA-15	15" PIPE	
VTA-18	18" PIPE	
VTA-24	24" PIPE	
6" AQUATEC	H	
6" AQUATEC VTA6-6	C <mark>H</mark> 6" PIPE	
VTA6-6	6" PIPE	
VTA6-6 VTA6-8	6" PIPE 8" PIPE	
VTA6-6 VTA6-8 VTA6-10	6" PIPE 8" PIPE 10" PIPE	
VTA6-6 VTA6-8 VTA6-10 VTA6-12	6" PIPE 8" PIPE 10" PIPE 12" PIPE	
VTA6-6 VTA6-8 VTA6-10 VTA6-12 VTA6-15	6" PIPE 8" PIPE 10" PIPE 12" PIPE 15" PIPE	

VAC-TRAP DEBRIS AND GRIT CATCHERS



VAC-TRAP GRIT CATCHER

8" VACTOR / VAC-CON

VTGV-6	6" PIPE
VTGV-8	8" PIPE
VTGV-10	10" PIPE
VTGV-12	12" PIPE
VTGV-15	15" PIPE
VTGV-18	18" PIPE
VTGV-24	24" PIPE

6" VACTOR / VAC-CON VTGV6-6 6" PIPE

VTGV6-8	8" PIPE	
VTGV6-10	10" PIPE	
VTGV6-12	12" PIPE	
VTGV6-15	15" PIPE	
VTGV6-18	18" PIPE	
VTGV6-24	24" PIPE	



VAC-TRAP GRIT CATCHER

8" CAMEL / IRRIGATION

VTGC-6	6" PIPE	
VTGC-8	8" PIPE	
VTGC-10	10" PIPE	
VTGC-12	12" PIPE	
VTGC-15	15" PIPE	
VTGC-18	18" PIPE	
VTGC-24	24" PIPE	

6" CAMEL /	IRRIGATION	
VTGC6-6	6" PIPE	
VTGC6-8	8" PIPE	
VTGC6-10	10" PIPE	
VTGC6-12	12" PIPE	
VTGC6-15	15" PIPE	
VTGC6-18	18" PIPE	
VTGC6-24	24" PIPE	



MAX-LIFE Sever cleaning tools

VAC-TRAP GRIT CATCHER

8" AQUAT	ECH
VTGA-6	6" PIPE
VTGA-8	8" PIPE
VTGA-10	10" PIPE
VTGA-12	12" PIPE
VTGA-15	15" PIPE
VTGA-18	18" PIPE
VTGA-24	24" PIPE

6" AQUATE	СН	
VTGA6-6	6" PIPE	
VTGA6-8	8" PIPE	
VTGA6-10	10" PIPE	
VTGA6-12	12" PIPE	
VTGA6-15	15" PIPE	
VTGA6-18	18" PIPE	
VTGA6-24	24 " PIPE	

www.flexmax.com

DEBRIS AND GRIT CATCHERS


SEWER CLEANING TOOL

DEBRIS CATCHERS FOR USE WITH FIBERGLASS POLES

MDCP-6	6" DEBRIS CATCHER FOR USE WITH FIBERGLASS POLE SETS	
MDCP-8	8" DEBRIS CATCHER FOR USE WITH FIBERGLASS POLE SETS	
MDCP-10	10" DEBRIS CATCHER FOR USE WITH FIBERGLASS POLE SETS	
MDCP-12	12" DEBRIS CATCHER FOR USE WITH FIBERGLASS POLE SETS	
MDCP-15	15" DEBRIS CATCHER FOR USE WITH FIBERGLASS POLE SETS	
MDCP-18	18" DEBRIS CATCHER FOR USE WITH FIBERGLASS POLE SETS	
MDCP-24	24" DEBRIS CATCHER FOR USE WITH FIBERGLASS POLE SETS	

GRIT CATCHERS FOR USE WITH FIBERGLASS POLES

MGCP-6	6" GRIT CATCHER FOR USE WITH FIBERGLASS POLE SETS	
MGCP-8	8" GRIT CATCHER FOR USE WITH FIBERGLASS POLE SETS	
MGCP-10	10" GRIT CATCHER FOR USE WITH FIBERGLASS POLE SETS	
MGCP-12	12" GRIT CATCHER FOR USE WITH FIBERGLASS POLE SETS	
MGCP-15	15" GRIT CATCHER FOR USE WITH FIBERGLASS POLE SETS	
MGCP-18	18" GRIT CATCHER FOR USE WITH FIBERGLASS POLE SETS	
MGCP-24	24" GRIT CATCHER FOR USE WITH FIBERGLASS POLE SETS	



MDCP

MGCP

8

DEBRIS CATCHERS WITH 25' POLY ROPE ATTACHED

MDC-6	6" DEBRIS CATCHER WITH 25' OF 3/8" POLY ROPE	
MDC-8	8" DEBRIS CATCHER WITH 25' OF 3/8" POLY ROPE	
MDC-10	10" DEBRIS CATCHER WITH 25' OF 3/8" POLY ROPE	
MDC-12	12" DEBRIS CATCHER WITH 25' OF 3/8" POLY ROPE	
MDC-15	15" DEBRIS CATCHER WITH 25' OF 3/8" POLY ROPE	
MDC-18	18" DEBRIS CATCHER WITH 25' OF 3/8" POLY ROPE	
MDC-24	24" DEBRIS CATCHER WITH 20' OF 3/8" POLY ROPE	



GRIT CATCHERS WITH 25' POLY ROPE ATTACHED

-6	6" GRIT CATCHER COMPLETE WITH 25' OF 3/8" POLY ROPE
-8	8" GRIT CATCHER COMPLETE WITH 25' OF 3/8" POLY ROPE
-10	10" GRIT CATCHER COMPLETE WITH 25' OF 3/8" POLY ROPE
-12	12" GRIT CATCHER COMPLETE WITH 25' OF 3/8" POLY ROPE
-15	15" GRIT CATCHER COMPLETE WITH 25' OF 3/8" POLY ROPE
-18	18" GRIT CATCHER COMPLETE WITH 25' OF 3/8" POLY ROPE
-24	24" GRIT CATCHER COMPLETE WITH 25' OF 3/8" POLY ROPE



DEBRIS AND GRIT CATCHERS

DEBRIS F	BASKET CLYINDERS FOR USE WITH FIBERGLASS	S POLES
MGBC-6	6" DEBRIS BASKET CYLINDER	
MGBC-8	8" DEBRIS BASKET CYLINDER	
MGBC-10	10" DEBRIS BASKET CYLINDER	
MGBC-12	12" DEBRIS BASKET CYLINDER	
MGBC-15	15" DEBRIS BASKET CYLINDER	
MGBC-18	18" DEBRIS BASKET CYLINDER	
MGBC-24	24" DEBRIS BASKET CYLINDER	

FIBERGLASS POLE ACCESSORIES





FIBERGLASS POLE SETS





16

MFPG-6 6' GREEN FOAM FILLED FIBERGLASS POLE MFPG-12 12' GREEN FOAM FILLED FIBERGLASS POLE

MFPG-1212' GREEN FOAM FILLED FIBERGLASS POLE.MFPG-2424' GREEN FOAM FILLED FIBERGLASS POLE SET. LIGHT

WEIGHT WITH ALUMINUM QUICK COUPLINGS.

INCLUDES: 4 EA. OF 6 FOOT FIBERGLASS POLE.

MFP		
	STEEL RE	INFORCED FIBERGLASS QUICK COUPLING POLE SETS
	MFP-6ST	6' STEEL YELLOW REINFORCED FIBERGLASS POLE.
	MFP-12ST	12' STEEL YELLOW REINFORCED FIBERGLASS POLE.
	MFP-24ST REINFORCEM	24' FIBERGLASS POLE SET WITH STEEL INTERNAL ENT.
	STEEL RE	INFORCED FIBERGLASS THREADED COUPLING POLE SETS
•) 0	MFPTC-6	6' YELLOW FIBERGLASS POLE W/STEEL REINFORCEMENT W/ M X F STEEL THREADED COUPLINGS
	MFPTC-12	12' YELLOW FIBERGLASS POLE W/STEEL REINFORCEMENT W/ M X F THREADED COUPLINGS
MFP	MFPTC-24 W/ M X F STE	24' YELLOW FIBERGLASS POLE W/STEEL REINFORCEMENT EL THREADED COUPLINGS. INCLUDES: 4 EA OF 6 FOOT FIBERGLASS POLE.
Brown a	PATENT PENDI	NG MFPTC

MAX-CLAW

MCLAW 7' TO 15' TELESCOPIC EXTENDABLE FIBERGLASS POLE WITH 3 PRONG SPRING LOADED HEAVY DUTY CLAW END. JAWS STAY OPEN TO CAPTURE DEBRIS, PULL ROPE THROUGH POSITIVE LOCK TO CLOSE THE JAWS.

MCLAW

19	EXTENDA	ABLE DEBRIS GRABBER 5' - 15'	
	MDG-1	5' - 15' EXTENDABLE DEBRIS GRABBER. ROPE AND 2 PRONGED TEETH WITH PICK UP BAR.	
~	MDG-2	7' - 21' EXTENDABLE DEBRIS GRABBER. ROPE AND 2 PRONGED TEETH WITH PICK UP BAR.	
A	G		
Dist 2		MDG	and the second se

Toll Free: (888) 873-6295

MANHOLE CLEANING ACCESSORIES

(ah

SEWER CI

CATCH BASIN SPOON					
FBG	FBG ST	DESCRIPTION	FBG	FBG ST	
MBS-6	MBS-6ST	6' FIBERGLASS POLE			
MBS-12	MBS-12ST	12' FIBERGLASS POLE SET			
MBS-18	MBS-18ST	18' FIBERGLASS POLE SET			
MBS-24	MBS-24ST	24' FIBERGLASS POLE SET			

FBG = FIBERGLASS POLE AND ST = STEEL REINFORCED

STRAIGHT INVERT SHOVEL					
FBG	FBG ST	DESCRIPTION	FBG	FBG ST	
MIS-6	MIS-6W	6' FIBERGLASS POLE			
MIS-12	MIS-12W	12' FIBERGLASS POLE SET			
MIS-18	MIS-18W	18' FIBERGLASS POLE SET			
MIS-24	MIS-24W	24' FIBERGLASS POLE SET			

FBG = FIBERGLASS POLE AND ST = STEEL REINFORCED

VERSI-CLA	MS (UPS-AB	LE) SPECIFY 12" (DR 16" BUCKET		
12"	16″	DESCRIPTION	USE AS	EACH	1
MHC-12-6	MHC-16-6	6 FOOT	6 footer		
MHC-12-7	MHC-16-7	7 FOOT	6, 7 footer		
MHC-12-8	MHC-16-8	8 FOOT	6, 8 footer		1
MHC-12-9	MHC-16-9	9 FOOT	6, 9 footer		
MHC-12-10	MHC-16-10	10 FOOT	6, 10 footer		
MHC-12-11	MHC-16-11	11 FOOT	6, 11 footer		
MHC-12-12	MHC-16-12	12 FOOT	6, 12 footer		
MHC-12-14	MHC-16-14	14 FOOT	6, 12 or 14'		
MHC-12-16	MHC-16-16	16 FOOT	6, 12 or 16'		
MHC-12-17	MHC-16-17	17 FOOT	6, 12 or 17'		/*
MHC-12-18	MHC-16-18	18 FOOT	6, 12 or 18'		
MHC-12-20	MHC-16-20	20 FOOT	6, 12, 18, 20'		
MHC-12-25	MHC-16-25	25 FOOT	6, 12, 18, 25'		

20

(21)

MBS

MIS



MAX-LIFE MANHOLE TOOLS



This is the idea tool for retrieving your sewer hose, skid and nozzle, its' opposing rounded "C" hooks secure hose making grabbing it easy work. Available in Clip coupling and Threaded coupling.

MLHG-1

(23

25

MLHG-1	HOSE GRABBER WITH COUPLING	



HORSE SHOE GRABBER

A great tool for use in drop manholes for starting the nozzle into the line. Available in Clip coupling or Threaded coupling.



This 3 prong rake with 90 degree bend is ideal for grabbing roots and debris from the bottom of the manhole or stromdrain debris. Available in Clip coupling and Threaded coupling.

M3R-1 3-PRONGED 90° GRABBER WITH COUPLING



M3R-1

3-PRONGED GRABBER

Pull out roots, rock and other hard to grab debris with ease. Available in Clip coupling or Threaded coupling.

M3PG-1 3-PRONGED GRABBER WITH COUPLING

MAX-LIFE MANHOLE TOOLS

DEBRIS SCOOPER

Heavy duty made to last and fits into the size of the sewer line to ensure debris is captured. Available in Clip coupling or Threaded coupling.

MDS-6	6" DEBRIS SCOOPER WITH COUPLING
MDS-8	8" DEBRIS SCOOPER WITH COUPLING
MDS-10	10" DEBRIS SCOOPER WITH COUPLING




SEWER CLEANING

GREASE LOG CHOPPER

An excellent tool used to chop up large blocks of grease that float back while jetting. Also can be used for scraping walls in pump and lift stations. Available in Clip coupling or Threaded coupling.

MGLC-1

GREASE LOG CHOPPER





CATCH BASIN SPOON

Here is an all time hard work tool. It has been around for a long time. It gets into the bottom of the manhole or the storm drain and makes easy work of scooping out debris. Available in Clip coupling or Threaded coupling.

MBC-1 CATCH BASIN SPOON FOR USE WITH POLE SET

CAMERA HOOK

Excellent for grabbing the bridal on the camera and pulling it back into the bottom of the manhole. Also use it to retrieve sewer hose. Available in Clip coupling or Threaded coupling.

CH-1

CAMERA HOOK TOOL

GRAPPLING HOOK

The grappling hook is as excellent tool for retrieving large debris from the manhole or storm drain. The grappling hook comes with a 25' poly rope attached. The Hook is also hardened for extra strength.

MMH-1 GRAPPLING HOOK WITH 20' OF POLY ROPE



СН

www.flexmax.com

MAX-LIFE MANHOLE TOOLS

SEWER CLEANING TOO



SAND TRAP ELBOWS

The reliable sand trap now comes with the ability to be attached to the fiberglass poles. This allows for better placement of the trap into the line and easy of retrieval out of the line. Available in Clip coupling or Threaded coupling.

MST-6	6" STEELSAND TRAP	
MST-8	8" STEELSAND TRAP	
MST-10	10" STEELSAND TRAP	
MST-12	12" STEELSAND TRAP	
MST-15	15" STEELSAND TRAP	
MST-18	18" STEELSAND TRAP	

	MAN
TMHR-1	TMHR-
M729	M729
М730	M730
	FA-1

1ANHC	ILE ROLLERS	
MHR-1	TOP ALUMINUM MANHOLE ROLLER Orange powder coated finish. Strong, lightweight 11 LBS. aluminum with 4" center roller.	
1729	LOWER MANHOLE ROLLER SHOE FOR CCTV Strong all aluminum construction provides smooth hose transition. 3/4" threaded connection for use with THD fiberglass poles.	
1730	POWDER COATED STEEL DOWN HOLE ROLLER. 4 heavy duty poly rollers. Max-life steel female coupling allows for use with fiberglass pole set.	
A-1	FIBERGLASS POLE ADAPTER	



MANH	OLE HOOKS	
CST-1	CITY STYLE WITH "T" HANDLE 36" LONG WITH CURVED MACHINED END	
CSO-1	CITY STYLE WITH "O" HANDLE 36" LONG WITH CURVED MACHINED END	
MSRH-1	CAPTAIN HOOK STYLE WITH "TRIANGLE" HANDLE 36" LONG WITH HOOK ON END	

CONTINUOUS ROD, PARTS, TOOLS, & ACCESSORIES

MA

CONTIN	UOUS WIRE	(PRICES PER FOOT)
MCW-2	.375 CONTINU	OUS ROD
MCW-3	.393 CONTINU	OUS ROD
MCW-4	.415 CONTINU	OUS ROD
MCW-5	.461 CONTINU	OUS ROD
RLF-HD	ROD LOADING	FRAME HEAVY DUTY 6 SPOKE



SEWER CLEANING TO

ROD BENDING KITS

RBK-1 ROD BENDING KIT FOR .375 WIRE	
RBK-2 ROD BENDING KIT FOR .393 WIRE	
RBK-3 ROD BENDING KIT FOR .415 WIRE	RBK
RBK-4 ROD BENDING KIT FOR .461 WIRE	

PIPE CLE	ANING TOOL	.S		
SET SCREW	DIRECT HOOK		SET SCREW	DIRECT HOOK
MSP-18S	MSP-18D	SPEAR HEAD 2"		
MSP-28S	MSP-28D	SPEAR HEAD 4"		
MSL-38S	MSL-38D	SAND LEADER		
MBT-18S	MBT-18D	BULLET TOOL		
MBTS-1	MBTS-18D	SWIVEL BULLET PULL OUT TOOL		
MWR-SS	MWR-DH	WINTERS DOUBLE ROOT SAW COUPLING		
FOR .375 use "1" after part numbers, "2" for .393, "3" for .415 and "4" for .461				



36

MISCE	LLANEOUS RODDING ITEMS	
MPLY-1	SNAP ON PLIERS FOR CLEANING ROD	
MPLY-2	SPARE WIPER FELT	
CWPU	CONTINUOUS WIRE PICK UP TOOL WITH 3/8" COARSE THREAD NUT ON END.	
FD-1	FEED DOGS (CHROME VANADIUM) Includes pins and and side links	
FRCC-1	COMPLETE CHAIN DRIVE WITH DOGS 30" RODS	



www.flexmax.com





STANDARD THICKNESS FLAT ROOT SAW			
SET SCREW	DIRECT HOOK		
MRTS-3	MRTH-38	3" PIPE SIZE ROOT SAW	
MRTS-4	MRTH-48	4" PIPE SIZE ROOT SAW	
MRTS-5	MRTH-58	5" PIPE SIZE ROOT SAW	
MRTS-6	MRTH-68	6" PIPE SIZE ROOT SAW	
MRTS-8	MRTH-88	8" PIPE SIZE ROOT SAW	
MRTS-10	MRTH-108	10" PIPE SIZE ROOT SAW	
MRTS-12	MRTH-128	12" PIPE SIZE ROOT SAW	
MRTS-15	MRTH-158	15" PIPE SIZE ROOT SAW	
MRTS-18	MRTH-188	18" PIPE SIZE ROOT SAW	
For .375 add	"1" after part num	bers, "2" for .393, "3" for .415 and "4"	for .461





STANDAR	D THICKNES	SS CONCAVE ROOT SAWS	
SET SCREW	DIRECT HOOK		
MRTS-3C	MRTH-3C	3" PIPE SIZE ROOT SAW	
MRTS-4C	MRTH-4C	4" PIPE SIZE ROOT SAW	
MRTS-5C	MRTH-5C	5" PIPE SIZE ROOT SAW	
MRTS-6C	MRTH-6C	6" PIPE SIZE ROOT SAW	
MRTS-8C	MRTH-8C	8" PIPE SIZE ROOT SAW	
MRTS-10C	MRTH-10C	10" PIPE SIZE ROOT SAW	
MRTS-12C	MRTH-12C	12" PIPE SIZE ROOT SAW	
MRTS-15C	MRTH-15C	15" PIPE SIZE ROOT SAW	
MRTS-18C	MRTH-18C	18" PIPE SIZE ROOT SAW	
MRTS-20C	MRTH-20C	20" PIPE SIZE ROOT SAW	
For .375 add	"1" after part num	bers, "2" for .393, "3" for .415 and "4"	for .461

DURA-MA	X FLAT ROO	DT SAWS 3/16" Thick for Extra Flexibility Extra Deep Teeth
SET SCREW	DIRECT HOOK	
DMS-3	DMH-3	3" PIPE SIZE ROOT SAW
DMS-4	DMH-4	4" PIPE SIZE ROOT SAW
DMS-5	DMH-5	5" PIPE SIZE ROOT SAW
DMS-6	DMH-6	6" PIPE SIZE ROOT SAW
DMS-8	DMH-8	8" PIPE SIZE ROOT SAW
DMS-10	DMH-10	10" PIPE SIZE ROOT SAW
DMS-12	DMH-12	12" PIPE SIZE ROOT SAW
DMS-15	DMH-15	15" PIPE SIZE ROOT SAW
DMS-18	DMH-18	18" PIPE SIZE ROOT SAW
For .375 add	"1" after part num	bers, "2" for .393, "3" for .415 and "4" for .461

DURA-MAX CONCAVE ROOT SAWS 3/16" Thick for Extra Flexibility Extra Deep Teeth					
SET SCREW	DIRECT HOOK				
DMS-3C	DMH-3C	3" PIPE SIZE ROOT SAW			
DMS-4C	DMH-4C	4" PIPE SIZE ROOT SAW			
DMS-5C	DMH-5C	5" PIPE SIZE ROOT SAW			
DMS-6C	DMH-6C	6" PIPE SIZE ROOT SAW			
DMS-8C	DMH-8C	8" PIPE SIZE ROOT SAW			
DMS-10C	DMH-10C	10" PIPE SIZE ROOT SAW			
DMS-12C	DMH-12C	12" PIPE SIZE ROOT SAW			
DMS-15C	DMH-15C	15" PIPE SIZE ROOT SAW			
DMS-18C	DMH-18C	18" PIPE SIZE ROOT SAW			
For .375 add	"1" after part num	bers, "2" for .393, "3" for .415 and "4"	for .461		

CONTINUOUS ROD, PARTS, TOOLS, & ACCESSORIES

SHARK T	OOTH ROOT	SAW	
SET SCREW	DIRECT HOOK		
STSS-3	STSH-3	3" PIPE SIZE	
STSS-4	STSH-4	4" PIPE SIZE	
STSS-6	STSH-6	6" PIPE SIZE	
STSS-8	STSH-8	8" PIPE SIZE	
STSS-10	STSH-10	10" PIPE SIZE	
STSS-12	STSH-12	12" PIPE SIZE	
For .375 add	"1" after part num	bers, "2" for .393, "3" for .415 and "4"	for .461



(44)

45

MAX-LIPE

SEWER GLEANING TOO

AUGERS				
SET SCREW	DIRECT HOOK		SET SCREW	DIRECT HOOK
DA-2	HA-2	2" PIPE SIZE		
DA-3	HA-3	3" PIPE SIZE		
DA-4	HA-4	4" PIPE SIZE		
DA-5	HA-5	5" PIPE SIZE		
DA-6	HA-6	6" PIPE SIZE		
DA-8	HA-8	8" PIPE SIZE		
DA-10	HA-10	10" PIPE SIZE		
For .375 add	"1" after part num	bers, "2" for .393, "3" f	for .415 and "4" for	.461




SQUARE BAR CORKSCREWS

SET SCREW	DIRECT HOOK		SET SCREW	DIRECT HOOK
DSS-2	HSS-2	2" PIPE SIZE		
DSS-3	HSS-3	3" PIPE SIZE		
DSS-4	HSS-4	4" PIPE SIZE		
DSS-5	HSS-5	5" PIPE SIZE		
DSS-6	HSS-6	6" PIPE SIZE		
DSS-7	HSS-7	7" PIPE SIZE		
DSS-8	HSS-8	8" PIPE SIZE		
DSS-10	HSS-10	10" PIPE SIZE		
DSS-12	HSS-12	12" PIPE SIZE		
For .375 add	"1" after part num	bers, "2" for .393, "3" f	for .415 and "4" for	.461

TURN TYPE PORCUPINES

SET SCREW	DIRECT HOOK		SET SCREW	DIRECT HOOK
MPTT-6S	MPTT-1D	6" PIPE SIZE		
MPTT-8S	MPTT-8D	8" PIPE SIZE		
MPTT-10S	MPTT-10D	10" PIPE SIZE		
MPTT-12S	MPTT-12D	12" PIPE SIZE		
For .375 add	"1" after part num	bers, "2" for .393, "3" f	for .415 and "4" for	.461



DSS

HYDRAULIC ROOT CUTTERS

Sever Cleaning



LARGE DIAMETER CONCAVE SPOKE ROOT SAWS FOR HYD ROOT CUTTERS

MRT-15SC	15" CONCAVE ROOT FOR 1" HYD. CUTTER HUB
MRT-18SC	18" CONCAVE ROOT FOR 1" HYD. CUTTER HUB
MRT-20SC	20" CONCAVE ROOT FOR 1" HYD. CUTTER HUB
MRT-22SC	22" CONCAVE ROOT FOR 1" HYD. CUTTER HUB
MRT-24SC	24" CONCAVE ROOT FOR 1" HYD. CUTTER HUB

HUBS

47





HYDRAU	HYDRAULIC ROOT CUTTER HUBS				
MHYD-1	SAW HUB 1"				
MHYD-2	SAW HUB 5/8"				
VHYD-3	VERSI-CHUCK HUB 1"				
VHYD-4	VERSI-CHUCK HUB 5/8"				

SPECIAL TOOLS FOR SEPTIC USE

49

TOOLS FOR SEPTIC USE

All come with 3/4" female threaded connection to be used with aluminum or galvanized poles can be used with Fiberglass poles with FA-1 adapter.

MSS-9	9" SLUDGE SPUD	
MSS-15	15" SLUDGE SPUD	
MSH-9	9" SLUDGE HOE WITH 2 HOLES	
MSH-15	15" SLUDGE HOE WITH 3 HOLES	
MCS-9	9" CURVED SPUD	
MCS-15	15" CURVED SPUD	
TS-16	16" TANK SCRAPER	
MSR-12	12" SLUDGE RAKE 2 HOLES	
FA-1	FIBERGLASS POLE ADAPTER. THIS ADAPTER THREADS INTO SEPTIC TOOLS AND ALLOWS QUICK CONNECT TO FIBERGLASS POLES.	

SEWER GUIDE HOSES

B	LUE LIC	GHTWEIGH1	FHOSE GUIDE WITH FLEX	-METALLIC LINER	
Α	LUM.	STEEL			
Μ	IRG-7	MRG-7S	7' HOSE GUIDE COMPLETE		
Μ	IRG-10	MRG-10S	10' HOSE GUIDE COMPLETE		
Μ	IRG-15	MRG-15S	15' HOSE GUIDE COMPLETE		
Μ	IRG-18	MRG-18S	18' HOSE GUIDE COMPLETE		
Μ	IRG-20	MRG-20S	20' HOSE GUIDE COMPLETE		
Μ	IRG-22	MRG-22S	22' HOSE GUIDE COMPLETE		
Μ	IRG-25	MRG-25S	25' HOSE GUIDE COMPLETE		

MA

LX-ILIFE

SEWER GLEANING TOO

51				
	IC LINER	JIDE WITH FLEX-METALL	<mark>I.D. HOSE GU</mark>	BLACK H
			STEEL	ALUM.
and a state of the		7' HOSE GUIDE COMPLETE	MRGB-7S	MRGB-7
		10' HOSE GUIDE COMPLETE	MRGB-10S	MRGB-10
		15' HOSE GUIDE COMPLETE	MRGB-15S	MRGB-15
The strength of the strength o		18' HOSE GUIDE COMPLETE	MRGB-18S	MRGB-18
and the second se		20' HOSE GUIDE COMPLETE	MRGB-20S	MRGB-20
STEEL ENDS		22' HOSE GUIDE COMPLETE	MRGB-22S	MRGB-22
MRGB		25' HOSE GUIDE COMPLETE	MRGB-25S	MRGB-25

RELOW ERFEZING HOSE GILLDE W	V/SPECIAL FLEX-METALLIC LINER
	I JI LUIAL I LLA PILIALLIC LINLI

ALUM.	STEEL		
MRG-7BF	MRG-7BFS	7' HOSE GUIDE COMPLETE	
MRG-10B	F MRG-10BFS	10' HOSE GUIDE COMPLETE	
MRG-15B	MRG-15BFS	15' HOSE GUIDE COMPLETE	
MRG-18B	F MRG-18BFS	18' HOSE GUIDE COMPLETE	
MRG-20B	F MRG-20BFS	20' HOSE GUIDE COMPLETE	
MRG-22B	F MRG-22BFS	22' HOSE GUIDE COMPLETE	SHOWN WITH ALUMII
MRG-25B	F RG-25BFS	25' HOSE GUIDE COMPLETE	ENDS, STEEL AVAIL

SUPER H.D. BLACK ROD GUIDE HOSE WITH H.D. STEEL SPRING LINER					
ALUM.	STEEL				
MRGHD-7	MRGHD-7S	7' HOSE GUIDE COMPLETE			
MRGHD-10	MRGHD-10S	10' HOSE GUIDE COMPLETE			
MRGHD-15	MRGHD-15S	15' HOSE GUIDE COMPLETE			
MRGHD-18	MRGHD-18S	18' HOSE GUIDE COMPLETE			
MRGHD-20	MRGHD-20S	20' HOSE GUIDE COMPLETE			
MRGHD-22	MRGHD-22S	22' HOSE GUIDE COMPLETE			
MRGHD-25	MRGHD-25S	25' HOSE GUIDE COMPLETE			



1INUM AIL.

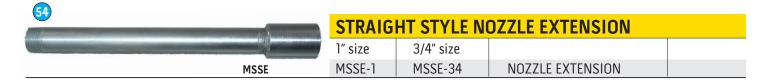
MRGHD


EL ENDS

www.flexmax.com



NOZZLE EXTENSIONS





FOOTBA			
1" size	3/4" size		
MFSE-6	MFSE-36	6" NOZZLE EXTENSION	
MFSE-8	MFSE-38	8" NOZZLE EXTENSION	
MFSE-10	MFSE-310	10" NOZZLE EXTENSION	
MFSE-12	MFSE-312	12" NOZZLE EXTENSION	



4 WIRE NOZZLE SKID EXTENSIONS			
1" size	3/4" size		
MNE-4	MNE-34	4" AND UP NOZZLE EXTENSION	
MNE-6	MNE-36	6" AND UP NOZZLE EXTENSION	
MNE-8	MNE-38	8" AND UP NOZZLE EXTENSION	



	SOLID FINNED NOZZLE EXTENSION			
	1" size	3/4" size		
1	SFNC-6	SFNC-36	6" AND UP NOZZLE EXTENSION	
	SFNC-8	SFNC-38	8" AND UP NOZZLE EXTENSION	
	SFNC-10	SFNC-310	10" AND UP NOZZLE EXTENSION	
	SFNC-12	SFNC-312	12" AND UP NOZZLE EXTENSION	



FOUR I	FOUR FINNED NOZZLE EXTENSIONS			
1" size	3/4" size			
FSE-6	FSE-36	6" AND UP NOZZLE EXTENSION		
FSE-8	FSE-38	8" AND UP NOZZLE EXTENSION		
FSE-10	FSE-310	10" AND UP NOZZLE EXTENSION		
FSE-12	FSE-312	10" AND UP NOZZLE EXTENSION		

NOZZLE EXTENSIONS

SPECIAL WHEELED NOZZLE EXTENSIONS				
1" size	3/4" size			
WSE-6	WSE-36	6" AND UP NOZZLE EXTENSION		
WSE-8	WSE-38	8" AND UP NOZZLE EXTENSION		
WSE-10	WSE-310	10" AND UP NOZZLE EXTENSION		
WSE-12	WSE-312	12" AND UP NOZZLE EXTENSION		
WSE-15	WSE-315	15" AND UP NOZZLE EXTENSION		



<u>MAX-LIFE</u>,

SEWER CLEANING TO

FIXED	FIXED 8 WIRE NOZZLE EXTENSIONS			
1" size	3/4" size			
MPR-6	MPR-36	NOZZLE EXTENSION FOR 6"		
MPR-8	MPR-38	NOZZLE EXTENSION FOR 8"		
MPR-10	MPR-310	NOZZLE EXTENSION FOR 10"		
MPR-12	MPR-312	NOZZLE EXTENSION FOR 12"		



FIX-FLEX 10 WIRE PROOFERS. SHORT STYLE 15"

1" size	3/4" size	
SDP-060	SDP-360	NOZZLE EXTENSION FOR 6"
SDP-080	SDP-380	NOZZLE EXTENSION FOR 8"
SDP-010	SDP-310	NOZZLE EXTENSION FOR 10"
SDP-012	SDP-312	NOZZLE EXTENSION FOR 12"



STANDARD STYLE 10 WIRE PROOFER WITH REPLACEABLE SKIDS.

1" size	3/4" size		
MPN-6	MPN-36	NOZZLE EXTENSION FOR 6"	
MPN-7	MPN-37	NOZZLE EXTENSION FOR 7.5"	
MPN-8	MPN-38	NOZZLE EXTENSION FOR 8"	
MPN-9	MPN-39	NOZZLE EXTENSION FOR 9.5"	
MPN-10	MPN-310	NOZZLE EXTENSION FOR 10"	
MPN-11	MPN-311	NOZZLE EXTENSION FOR 11.5"	
MPN-12	MPN-312	NOZZLE EXTENSION FOR 12"	MPN

CONTINUOUS ROD, PARTS, TOOLS AND ACCESSORIES

ADAPTER COUPLINGS FOR CONTINUOUS WIRE .375, .393, .415, .461

MC-37	.375 SET SCREW X 3/8" COARSE RH
MD-37	393 SET SCREW X 3/8" COARSE RH
ME-37	.416 SET SCREW X 3/8" COARSE RH
MF-37	.461 SET SCREW X 3/8" COARSE RH
MC-47	.375 FINE LH X 5/16" COARSE RH
MD-47	.393 FINE LH X 5/16" COARSE RH
ME-47	.416 FINE LH X 5/16" COARSE RH
MF-47	.461 FINE LH X 5/16" COARSE RH
MC-57	.375 SET SCREW X 5/16" COARSE RH
MD-57	.393 SET SCREW X 5/16" COARSE RH
ME-57	.416 SET SCREW X 5/16" COARSE RH
MF-57	.461 SET SCREW X 5/16" COARSE RH
MC-67	.375 FINE LH X 3/8" COARSE RH
MD-67	.393 FINE LH X 3/8" COARSE RH
ME-67	.416 FINE LH X 3/8" COARSE RH
MF-67	.461 FINE LH X 3/8" COARSE RH

MD-37 / MD-57

64

65

63

MRH7

MC-47 / MC-67

SELLER CLEANING TOO



SSBC

DHSC



SET SCREW SQUARE BAR COUPLINGS

SSBC-1	.375 SET SCREW COUPLING	
SSBC-2	.393 SET SCREW COUPLING	
SSBC-3	.415 SET SCREW COUPLING	
SSBC-4	.461 SET SCREW COUPLING	

DIRECT	HOOK SQUARE BAR COUPLINGS
DHSC-1	.375 DIRECT HOOK COUPLING
DHSC-2	.393 DIRECT HOOK COUPLING
DHSC-3	.415 DIRECT HOOK COUPLING
DHSC-4	.461 DIRECT HOOK COUPLING





CONTINUOUS ROD, PARTS, TOOLS AND ACCESSORIES

MAX-LIFE SEVER CLEANING TOOLS

SET SCRE	W AUGER CO	OUPLINGS
3", 4", 5"	6" & UP	
SSAC-1	SSAC-6-1	.375 SET SCREW COUPLING
SSAC-2	SSAC-6-2	.393 SET SCREW COUPLING
SSAC-3	SSAC-6-3	.415 SET SCREW COUPLING
SSAC-4	SSAC-6-4	.461 SET SCREW COUPLING

DIRECT H	OOK AUGER	COUPLINGS	
3", 4", 5"	6" & UP		
DHAC-1	DHAC-6-1	.375 DIRECT HOOK COUPLING	
DHAC-2	DHAC-6-2	.393 DIRECT HOOK COUPLING	
DHAC-3	DHAC-6-3	.415 DIRECT HOOK COUPLING	
DHAC-4	DHAC-6-4	.461 DIRECT HOOK COUPLING	

SET SCRE	W ROOT SAW COUPLINGS	
SSRC-1	.375 SET SCREW COUPLING	A CONTRACTOR OF CONTRACTOR
SSRC-2	.393 SET SCREW COUPLING	
SSRC-3	.415 SET SCREW COUPLING	
SSRC-4	.461 SET SCREW COUPLING	SSRC

DIRECT H	IOOK ROOT SAW COUPLINGS	
DHRC-1	.375 DIRECT HOOK COUPLING	
DHRC-2	.393 DIRECT HOOK COUPLING	
DHRC-3	.415 DIRECT HOOK COUPLING	DHRC
DHRC-4	.461 DIRECT HOOK COUPLING	Diffe

VERSA-C	UTTER 3-BLADE CHUCK SET SCREW TYPE	
VCSS-1	.375 SET SCREW COUPLING	and the second second
VCSS-2	.393 SET SCREW COUPLING	
VCSS-3	.415 SET SCREW COUPLING	VCSS
VCSS-4	.461 SET SCREW COUPLING	

VERSA-C	UTTER DIRECT HOOKED COUPLING TYPE	
VCDH-1	.375 DIRECT HOOK COUPLING	H
VCDH-2	.393 DIRECT HOOK COUPLING	
VCDH-3	.415 DIRECT HOOK COUPLING	
VCDH-4	.461 DIRECT HOOK COUPLING	VCDH

67

68

69

SSAC

DHAC



SPECIAL SEWER RODDER ACCESSORIES



TIGER 1	TAIL HOSE PROTECTORS	
MTT-1	2" X 36" W/CUFF ENDS AND 24' ROPE	
MTT-2	3" X 36" W/CUFF ENDS AND 24' ROPE	
MTT-3	2" X 48" W/CUFF ENDS AND 24' ROPE	
MTT-4	3" X 48" W/CUFF ENDS AND 24' ROPE	



CAM-LOCK STYLE COUPLINGS FOR ABOVE HOSE GUIDES

For those who require cam-lock style ends please Use following guide: Add below part number to above hoses and add extra Price for each end to be cam-lock

CL	2" CAMLOCK ENDS
CL1	2.5" CAMLOCK ENDS



	K STYLE COUPLINGS ONLY	
MCL-002	CAMLOCK COUPLING FEMALE 2"	
MCL-001	CAMLOCK COUPLINGS MALE 2"	
MCL-500	CAMLOCK COUPLING FEMALE 2.5"	
MCL-600	CAMLOCK COUPLINGS MALE 2.5"	

Toll Free: (888) 873-6295

SPECIAL SEWER RODDER ACCESSORIES

MBA-1

MAE-1

MAE-1S

MSM-1

MSF-1

MGB-1

MAL-1

MSC-8

MSC-9

MH0-2

MHB-2

MRGHD-1

MRGH-LC

MLMB-1

MLMB-2

MRS-1



www.flexmax.com

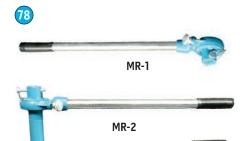


SEWER CLEANING TOO

77



SEWER	RODDING MACHINES - GASOLINE POWER	
MCC-2	Speedi-Chuck for use with 3/8" rods add	
M4W	4-WHEELED UNIT ADDITIONAL	
HEA-5	HONDA ENGINE DRIVEN UNIT 5 H.P. (ADD)	
MFS-1	Add FLEX-SPEED DRIVE to Power Drive	
MPD-3	3 H.P. MAX-LIFE POWER DRIVE WITH SPEEDI-CHUCK	
MPD-5	5 H.P. MAX-LIFE POWER DRIVE WITH SPEEDI-CHUCK	
MPD-8	8 H.P. MAX-LIFE POWER DRIVE WITH SPEEDI-CHUCK	



HAND S	HAND SEWER RODDING		
MR-1	SINGLE ROD TURNING RATCHET (price per each) Specify 5/16 OR 3/8".		
MR-2	ONE MAN ROD TURNING RATCHETS, Specify 5/16" or 3/8"		



CARRY	CARRY-ALL TRAILER				
MTR-1	CARRY ALL TRAILER (does not include powerdrive or rod reel) (Trailer carries, Power Drive, Rod Reel with Rods and all equipment to job-site)				
MBH2	2" BALL HITCH STANDARD, CHANGE TO PINTLE HITCH				
MTOP	PAINT TRAILER CUSTOM COLOR. Std Color: Black				
MTR-L	STOP, TAIL AND TURNING LIGHTS (includes wiring and connector for truck)				
MEB-1	ELECTRIC BRAKES				

MAX-LIFE MUNICIPAL SEWER RODS

	C.	TREAM AND	
BLUE DI	AMOND RODS (SUPER QUALITY) 5/16" o	r 3/8"	
MDA-36	5/16" X 36" BLUE DIAMOND ROD COMPLETE		5
MDA-39	5/16" X 39" (1 mt.) BLUE DIAMOND ROD COMPLETE		
MDA-48	5/16" X 48" BLUE DIAMOND ROD COMPLETE		119 13
MDA-60	5/16" X 60" BLUE DIAMOND ROD COMPLETE		And New York
MDA-72	5/16" X 72" BLUE DIAMOND ROD COMPLETE		
MDA-368	3/8" X 36" BLUE DIAMOND ROD COMPLETE		
MDA-398	3/8" X 39" (1mt.) BLUE DIAMOND ROD COMPLETE		1////
MDA-488	3/8" X 48" BLUE DIAMOND ROD COMPLETE		MDA
MDA-728	3/8" X 72" BLUE DIAMOND ROD COMPLETE		✓

MAX-LIPS

SILVER	DIAMOND RODS (STANDARD QUALTY) 5,	/16" or 3/8"	81
MSD-36	5/16" X 36" DIAMOND ROD COMPLETE		
MSD-39	5/16" X 39" (1mt.) DIAMOND ROD COMPLETE		
MSD-48	5/16" X 48" DIAMOND ROD COMPLETE		So and
MSD-60	5/16" X 60" DIAMOND ROD COMPLETE		
MSD-72	5/16" X 72" DIAMOND ROD COMPLETE		
MSD-368	3/8" X 36" DIAMOND ROD COMPLETE		
MSD-398	3/8" X 39" (1MT.) DIAMOND ROD COMPLETE		MSD
MSD-488	3/8" X 48" DIAMOND ROD COMPLETE		
MSD-728	3/8" X 72" DIAMOND ROD COMPLETE		

COUP	LING SE	ETS FOR 5/16" OR 3/8"					
5/16"	3/8"	TOOL SIZE	5/16"	3/8"			
MC5	MC3	SECTIONAL ROD COUPLINGS				0	
MRH5	MRH3	RIGHT HAND COARSE THREAD NUT			MLH3	MC3	MRH3
MLH5	MLH3	LEFT HAND FINE THREAD NUT					

REPLAC	EMENT A	DAPTER RODS			6
5/16"	3/8"	TOOL SIZE	5/16"	3/8"	MDA
MDA-AD	MDA-A38	ADAPTOR ROD (STD. 8" LONG)			
MDA-SS	MDA8-SS	SUPER SHORT ADAPTOR RO (4.5" LONG)			County 2

www.flexmax.com

 \bigcirc

83

(M





STANDA	RD FLAT ROC	IT SAWS		
5/16"	3/8"		5/16"	3/8"
MRTF-3	MRTF-38	3" PIPE SIZE ROOT SAW		
MRTF-4	MRTF-48	4" PIPE SIZE ROOT SAW		
MRTF-5	MRTF-58	5" PIPE SIZE ROOT SAW		
MRTF-6	MRTF-68	6" PIPE SIZE ROOT SAW		
MRTF-8	MRTF-88	8" PIPE SIZE ROOT SAW		
MRTF-10	MRTF-108	10" PIPE SIZE ROOT SAW		
MRTF-12	MRTF-128	12" PIPE SIZE ROOT SAW		
MRTF-15	MRTF-158	15" PIPE SIZE ROOT SAW		
MRTF-18	MRTF-188	18" PIPE SIZE ROOT SAW		
MRTF-20	MRTF-208	20" PIPE SIZE ROOT SAW		
"FC	OR BLADE ONLY D	<u>EDUCT \$10.00 AND ADD "B" TO A</u>	BOVE PART NUM	MBERS"



STANDA	RD CONCAVE	ROOT SAWS		
5/16"	3/8"		5/16"	3/8"
MRTC-3	MRTC-38	3" PIPE SIZE ROOT SAW		
MRTC-4	MRTC-48	4" PIPE SIZE ROOT SAW		
MRTC-5	MRTC-58	5" PIPE SIZE ROOT SAW		
MRTC-6	MRTC-68	6" PIPE SIZE ROOT SAW		
MRTC-8	MRTC-88	8" PIPE SIZE ROOT SAW		
MRTC-10	MRTC-108	10" PIPE SIZE ROOT SAW		
MRTC-12	MRTC-128	12" PIPE SIZE ROOT SAW		
MRTC-15	MRTC-158	15" PIPE SIZE ROOT SAW		
MRTC-18	MRTC-188	18" PIPE SIZE ROOT SAW		
MRTC-20	MRTC-208	20" PIPE SIZE ROOT SAW		
"F0	OR BLADE ONLY D	EDUCT \$10.00 AND ADD "B" TO A	BOVE PART NUI	MBERS"

	DURA-M	AX FLAT ROO	DT SAWS 3/16" Thick for Extra Flexibilit	y Extra Deep Teeth	
	5/16"	3/8"		5/16"	3/8"
	DMF-3	DMF-38	3" PIPE SIZE ROOT SAW		
	DMF-4	DMF-48	4" PIPE SIZE ROOT SAW		
1	DMF-5	DMF-58	5" PIPE SIZE ROOT SAW		
1	DMF-6	DMF-68	6" PIPE SIZE ROOT SAW		
-37	DMF-8	DMF-88	8" PIPE SIZE ROOT SAW		
2	DMF-10	DMF-108	10" PIPE SIZE ROOT SAW		
	DMF-12	DMF-128	12" PIPE SIZE ROOT SAW		
	DMF-15	DMF-158	15" PIPE SIZE ROOT SAW		
	DMF-18	DMF-188	18" PIPE SIZE ROOT SAW		
4F	DMF-20	DMF-208	20" PIPE SIZE ROOT SAW		
	"EC		ר חם אות אות אים		MDEDC"

"FOR BLADE ONLY DEDUCT \$10.00 AND ADD "B" TO ABOVE PART NUMBERS"

Toll Free: (888) 873-6295

DURA-N	MAX CONC	CAVE ROOT SAWS 3/16" Thick for Extra	Flexibility Extra Deep	Teeth
5/16"	3/8"		5/16"	3/8"
DMC-3	DMC-38	3" PIPE SIZE ROOT SAW		
DMC-4	DMC-48	4" PIPE SIZE ROOT SAW		
DMC-5	DMC-58	5" PIPE SIZE ROOT SAW		
DMC-6	DMC-68	6" PIPE SIZE ROOT SAW		
DMC-8	DMC-88	8" PIPE SIZE ROOT SAW		
DMC-10	DMC-108	10" PIPE SIZE ROOT SAW		
DMC-12	DMC-128	12" PIPE SIZE ROOT SAW		
DMC-15	DMC-158	15" PIPE SIZE ROOT SAW		
DMC-18	DMC-188	18" PIPE SIZE ROOT SAW		
DMC-20	DMC-208	20" PIPE SIZE ROOT SAW		
u	FOR BLADE O	NLY DEDUCT \$10.00 AND ADD "B" TO A	BOVE PART NU	MBERS"



(all

SEWER CLEANING

3/8"

SHARK	ROOT TO	OTH SAWS	
5/16"	3/8"		5/16"
STS-3	STS-38	3" PIPE SIZE SHARK TOOTH SAW	
STS-4	STS-48	4" PIPE SIZE SHARK TOOTH SAW	
STS-6	STS-68	6" PIPE SIZE SHARK TOOTH SAW	
STS-8	STS-88	8" PIPE SIZE SHARK TOOTH SAW	
STS-10	STS-108	10" PIPE SIZE SHARK TOOTH SAW	
STS-12	STS-128	12" PIPE SIZE SHARK TOOTH SAW	

"FOR BLADE ONLY DEDUCT \$10.00 AND ADD "B" TO ABOVE PART NUMBERS"

ROUND STOCK CORKSCREWS				
5/16"	3/8"		5/16"	3/8"
MCS-1	MCS-18	1.5" O.D. ROUND WIRE CORKSCREW		
MCS-2	MCS-28	2" O.D. ROUND WIRE CORKSCREW		
MCS-2A	MCS-28A	2.5" O.D. ROUND WIRE CORKSCREW		
MCS-3	MCS-38	3" O.D. ROUND WIRE CORKSCREW		
MCS-4	MCS-48	4" O.D. ROUND WIRE CORKSCREW		
MCS-6	MCS-68	6" O.D. ROUND WIRE CORKSCREW		

DOUBLE ROUND STOCK CORKSCREWS						
5/16"	3/8"		5/16"	3/8"		
MCSD-3	MCSD-38	DOUBLE CORKSCREW FOR 3" PIPE				
MCSD-4	MCSD-48	DOUBLE CORKSCREW FOR 4" PIPE				
MCSD-6	MCSD-68	DOUBLE CORKSCREW FOR 6" PIPE				







www.flexmax.com

<u>X-ILIPE</u>

SEWER GLEANING TOOL

91					
	SQUARE	BAR COR	(SCREWS		
	5/16"	3/8"		5/16"	3/8"
F	MCSS-2	MCSS-28	SQUARE BAR FOR 2" PIPE		
	MCSS-3	MCSS-38	SQUARE BAR FOR 3" PIPE		
	MCSS-4	MCSS-48	SQUARE BAR FOR 4" PIPE		
	MCSS-5	MCSS-58	SQUARE BAR FOR 5" PIPE		
E.	MCSS-6	MCSS-68	SQUARE BAR FOR 6" PIPE		
0	MCSS-7	MCSS-78	SQUARE BAR 7" O.D. SPECIAL SIZE		
	MCSS-8	MCSS-88	SQUARE BAR FOR 8" PIPE		
	MCSS-10	MCSS-108	SQUARE BAR FOR 10" PIPE		
MCSS	MCSS-12	MCSS-128	SQUARE BAR FOR 12" PIPE		
	"F	OR BLADE ONL	Y DEDUCT \$10.00 AND ADD "B" TO ABOVI	E PART NUMB	ERS"

S2	
МА	

	AUGERS				
	5/16"	3/8"		5/16"	3/8"
	MA-2	MA-28	AUGER FOR 2" PIPE SIZE		
	MA-3	MA-38	AUGER FOR 3" PIPE SIZE		
	MA-4	MA-48	AUGER FOR 4" PIPE SIZE		
	MA-5	MA-58	AUGER FOR 5" PIPE SIZE		
	MA-6	MA-68	AUGER FOR 6" PIPE SIZE		
	MA-8	MA-88	AUGER FOR 8" PIPE SIZE		
3	MA-10	MA-108	AUGER FOR 10" PIPE SIZE		
	"F	OR BLADE ONL	Y DEDUCT \$10.00 AND ADD "B" TO ABOVE	E PART NUME	BERS"



TURN TYPE PORCUPINES

	TORN TIPE FORCOFINES							
5/16"	3/8"		5/16"	3/8"				
MPTT-6	MPTT-68	TURN TYPE PORCUPINES FOR 6" PIPE						
MPTT-8	MPTT-88	TURN TYPE PORCUPINES FOR 8" PIPE						
MPTT-10	MPTT-108	TURN TYPE PORCUPINES FOR 10" PIPE						
MPTT-12	MPTT-128	TURN TYPE PORCUPINES FOR 12" PIPE						
MPTT-15	MPTT-158	TURN TYPE PORCUPINES FOR 15" PIPE						

DUAL SQUEEGEE TURN TYPE						
5/16"	3/8"		5/16"	3/8"		
DSE-4	DSE-48	4" PIPE SIZE DUAL SQUEEGEE				
DSE-5	DSE-58	5" PIPE SIZE DUAL SQUEEGEE				
DSE-6	DSE-68	6" PIPE SIZE DUAL SQUEEGEE				
DSE-8	DSE-88	8" PIPE SIZE DUAL SQUEEGEE				
DSE-10	DSE-108	10" PIPE SIZE DUAL SQUEEGEE				
DSE-12	DSE-128	12" PIPE SIZE DUAL SQUEEGEE				
DSE-15	DSE-158	15" PIPE SIZE DUAL SQUEEGEE				
DSE-18	DSE-188	18" PIPE SIZE DUAL SQUEEGEE				



R

La

SEWER C

TRIPLE	RIPLE SQUEEGEE TURN TYPE					
5/16"	3/8"		5/16"	3/8"		
DSE3-4	DSE3-48	4" PIPE SIZE TRIPLE SQUEEGEE				
DSE3-5	DSE3-58	5" PIPE SIZE TRIPLE SQUEEGEE				
DSE3-6	DSE3-68	6" PIPE SIZE TRIPLE SQUEEGEE				
DSE3-8	DSE3-88	8" PIPE SIZE TRIPLE SQUEEGEE				
DSE3-10	DSE3-108	10" PIPE SIZE TRIPLE SQUEEGEE				
DSE3-12	DSE3-128	12" PIPE SIZE TRIPLE SQUEEGEE				
DSE3-15	DSE3-158	15" PIPE SIZE TRIPLE SQUEEGEE				
DSE3-18	DSE3-188	18" PIPE SIZE TRIPLE SQUEEGEE				

PRO-ST	N/ III			
5/16"	3/8"		5/16"	
HDB-6	HBD-68	6" PIPE SIZE PRO-STEEL SEWER BRUSH		NEW TANK
HDB-7	HDB-78	7" PIPE SIZE PRO-STEEL SEWER BRUSH		
HDB-8	HDB-88	8" PIPE SIZE PRO-STEEL SEWER BRUSH		
HDB-9	HDB-98	9" PIPE SIZE PRO-STEEL SEWER BRUSH		
HDB-10	HDB-108	10" PIPE SIZE PRO-STEEL SEWER BRUSH		
HDB-11	HDB-118	11" PIPE SIZE PRO-STEEL SEWER BRUSH		
HDB-12	HDB-128	12" PIPE SIZE PRO-STEEL SEWER BRUSH		

PRO-POLY BRUSH						
5/16"	3/8"		5/16"			
PPS-6	PPS-68	6" PIPE SIZE PRO-POLY SEWER SWAB				
PPS-7	PPS-78	7" PIPE SIZE PRO-POLY SEWER SWAB				
PPS-8	PPS-88	8" PIPE SIZE PRO-POLY SEWER SWAB				
PPS-9	PPS-98	9" PIPE SIZE PRO-POLY SEWER SWAB				
PPS-10	PPS-108	10" PIPE SIZE PRO-POLY SEWER SWAB				
PPS-11	PPS-118	11" PIPE SIZE PRO-POLY SEWER SWAB				
PPS-12	PPS-128	12" PIPE SIZE PRO-POLY SEWER SWAB				




HDB

www.flexmax.com





CURVED VERSA - CUTTER BLADES						
MS0-4	4" BLADES FOR VERSA CHUCK (EACH)					
MSO-6	6" BLADES FOR VERSA CHUCK (EACH)					
MSO-8	8" BLADES FOR VERSA CHUCK (EACH)					
MSO-10	10" BLADES FOR VERSA CHUCK (EACH)					
MS0-12	12" BLADES FOR ABOVE CHUCK (EACH)					



FLAT VE	RSA-CUTTER BLADES	
MSF-4	4" BLADES FOR VERSA CHUCK (EACH)	
MSF-6	6" BLADES FOR VERSA CHUCK (EACH)	
MSF-8	8" BLADES FOR VERSA CHUCK (EACH)	
MSF-10	10" BLADES FOR VERSA CHUCK (EACH)	
MSF-12	12" BLADES FOR VERSA CHUCK (EACH)	



MSO-1

5	VERSA-CUTTER 3-BLADE CHUCK				
1	5/16"	3/8"		5/16"	3/8"
	MSO-1	MSO-18	VERSA-CHUCK LESS BLADES		



SUNSET SWINGER REVERSE COMBO CUTTER

(DIRECT HOOK OR SET SCREW) COMPLETE WITH BLADES AND SAW.				
SS-6	SUNSET SWINGER FOR 6" PIPE			
SS-8	SUNSET SWINGER FOR 8" PIPE			
SS-10	SUNSET SWINGER FOR 10" PIPE			
SS-12 SUNSET SWINGER FOR 12" PIPE				
For .375 add "1" after part numbers, "2" for .393, "3" for .415 and "4" for .461				



VERS	VERSA CHUCK COMBO CUTTER						
5/16"	3/8"						
MWR-6	MWR-68	VERSA CHUCK COMBO CUTTER 6" PIPE					
MWR-8	MWR-88	VERSA CHUCK COMBO CUTTER 8" PIPE					
MWR-10	MWR-108	VERSA CHUCK COMBO CUTTER 10" PIPE					
MWR-12	MWR-128	VERSA CHUCK COMBO CUTTER 12" PIPE					


M

SEWER CL


<u>X-ILIPE</u>

					_
	LEANING	TOOLS			
5/16"	3/8"		5/16"	3/8"	
MSP-1	MSP-18	SPEAR HEAD 2"			
MSP-2	MSP-28	SPEAR HEAD 4"			
MCSA-4	MCSA-48	SAND CORKSCREW			
MSL-3	MSL-38	SAND LEADER			
MBT-1	MBT-18	BULLET TOOL			
MLT-1W	MLT-1W8	SWIVEL LOOP TOOL			
MLL-1	MLL-18	LATERAL LOCATOR			
MBTS-1	MBTS-18	SWIVEL BULLET PULL OUT TOOL			





MBTS



МС

SEWER CLEANING TOO

THE FOLLOWING ARE STANDARD NO. 5 PLUMBER TOOLS WITH 1" x 12" LONG FLEXIBLE COILED ROD LEADER WITH SPECIAL HIGHER TORQUE 5/16" PIG TAIL TO FIT YOUR 5/16" ROD COUPLING HIGHLY RECOMMENDED IN POWER DRIVE OR HAND RODDING SETS IN 4"-6" LINES WITH BENDS.

SPECIAL TOOLS FOR MUNICIPAL RODDING		
5/16"	TOOL SIZE	5/16"
P5-2M	2" CORKSCREW	
P5-3M	4" DOUBLE CORKSCREW	
P5-4M	4" CORKSCREW	
P5-5-2M	2" ROOT CUTTER	
P5-5-3M	3" ROOT CUTTER	
P5-5-4M	4" ROOT CUTTER	
P5-5-6M	6" ROOT CUTTER	
P5-6M	SPEAR HEAD	
P5-7M	PICK UP TOOL	

5/16" x	5/16" x 3/8" SECTIONAL ROD ADAPTER COUPLING		
MC-35	3/8" FINE L/H X 5/16" COARSE R/H. REPLACE 3/8" END COUPLING WITH MC-35 TO CONNECT TO 5/16" TOOL OR ROD		
MB-36	5/16" FINE LH X 3/8" COARSE RH REPLACE 5/16" END COUPLING WITH MB-36 TO CONNECT TO 3/8" TOOL OR RODS		

Toll Free: (888) 873-6295

SPECIAL TOOLS FOR LINED PIPE

THE FOLLOWING TOOLS ARE COATED WITH A SPECIALLY FORMULATED FUSION BONDED EPOXY BLENDED WITH QUARTZ SILICA TO A TENSILE STRENGTH OF 7300 PSI. RESISTANT TO SEWAGE, CALCIUM CARBONATE, H2S, BENZENE, CARBON DISFULFIDE, ETHANE AND METHANE AND MANY MORE. THIS PROTECTION OF THE STEEL TOOL UNDERNEATH ASSURES THAT YOUR LINING WILL NOT BE SCRAPED OR SCARRED. IN ADDITION, THESE SPECIAL TOOLS ARE UNDERSIZED TO ACCOMMODATE LINED PIPE.

COATE	CONCAV	E ROOT SAW FOR LINED PIPE			
5/16"	3/8"		5/16"	3/8"	
LMRT-5	LMRT-58	SPECIAL COATED CONCAVE SAW EXACTLY 5"			- C.
LMRT-6.5	LMRT-6.58	SPECIAL COATED CONCAVE SAW EXACTLY 6.5"			
LMRT-7	LMRT-78	SPECIAL COATED CONCAVE SAW EXACTLY 7"			LMRT

SEWER CI

COATE	D CURVE	D 3-BLADE CUTTER FOR LINED PIPE		
5/16"	3/8"		5/16"	3/8"
LMS-55	LMS-558	SPECIAL COATED 3 BLADE CUTTER & CHUCK 5.5"		
LMS-75	LMS-758	SPECIAL COATED 3 BLADE CUTTER & CHUCK 7.5"		
LMS-95	LMS-958	SPECIAL COATED 3 BLADE CUTTER & CHUCK 9.5"		
LMS-115	LMS-1158	SPECIAL COATED 3 BLADE CUTTER & CHUCK 11.5"		

COATE	D AUGER	FOR LINED PIPE			
5/16"	3/8"		5/16"	3/8"	
LMA-3	LMA-38	SPECIAL COATED SEWER AUGER. EXACTLY 3"			
LMA-3.5	LMA-3.58	SPECIAL COATED SEWER AUGER. EXACTLY 3.5"			
LMA-4.5	LMA-4.58	SPECIAL COATED SEWER AUGER. EXACTLY 4.5"			LMA
LMA-7	LAM-78	SPECIAL COATED SEWER AUGER. EXACTLY 7"			

COATED	FOOTBALL	STYLE NOZZLE EXTENS	IONS

1" size	3/4" size		*********
LMFSE-6	LMFSE-36	6" NOZZLE EXTENSION	4,44
LMFSE-8	LMFSE-38	8" NOZZLE EXTENSION	A autoreter
LMFSE-10	LMFSE-310	10" NOZZLE EXTENSION	
LMFSE-12	LMFSE-312	12" NOZZLE EXTENSION	

COATED 4 WIRE NOZZLE SKID EXTENSIONS

1" size	3/4" size	
LMNE-6	LMNE-36	4" AND UP NOZZLE EXTENSION
LMNE-8	LMNE-38	6" AND UP NOZZLE EXTENSION
LMNE-10	LMNE-310	8" AND UP NOZZLE EXTENSION
LMNE-12	LMNE-312	10" AND UP NOZZLE EXTENSION

COATED FIX-FLEX 10 WIRE PROOFER

1″	3/4"	
LSDP-5	LSDP-35	5" COATED FIX-FLEX 10 WIRE PROOFER
LSDP-7	LSDP-37	7" COATED FIX-FLEX 10 WIRE PROOFER





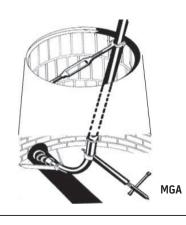




MSU-1			
	COILED	ROD TOOLS LEADERS & MUNICIPAL CABLES	
	MCR-3	1" X 3' COILED ROD W/ LH X RH PIG TAILS FOR 5/16" RODS	
	MCR-6	1" X 6' COILED ROD W/ LH X RH PIG TAILS FOR 5/16" RODS	
MSU-2	MCR-25	1" X 25' COILED ROD W/ LH X RH PIG TAILS FOR 5/16" RODS	
	MSU-1	1" O.D. OF 1/4" X 12' LONG WIRE SPRING WITH 5/16" PIG TAILS	
	*	ONE ON EACH END COARSE X FINE	
MCR-3A	MSU-2	1-1/4" O.D. OF 5/16" X 12" LONG WIRE SPRING WITH 5/16"	
		PIG TAIL ON EACH END	
MCX-2K	MCR-3A	3' X 1" COARSE RH PIGTAIL X AUGER COUPLING FOR 3"-4"	
	MCR-3AF	3' X 1" AUGER COUPLING X FEMALE FINE "B" COUPLING	
	MCX-1	2" TAPERED CORKSCREW , 5/16" MATERIAL x 18" LONG, "B" NUT	
	MCX-2	4" TAPERED CORKSCREW , 5/16" MATERIAL x 18" LONG, "B" NUT	
	MCX-2K	2" TAPERED CORKSCREW , 5/16" MATERIAL x 12" LONG, "B" NUT	
	MCX-4K	4" TAPERED CORKSCREW , 5/16" MATERIAL x 12" LONG, "B" NUT	
MCR-25	CRT-1	COILED ROD TURNING HANDLE	
	MCR-100F	100' COILED ROD 1" dia with FEED THRU COUPLINGS	



ROD STORAGE REEL AND REEL STAND				
MEZ-1	ROD STORAGE REEL, holds up to 200 each of 39" Rods			
MEZ-2	ROD REEL STAND, Supports Reel on ground enables one man to pull Rods off or push Rods on Reel while supported on street.			
MEZ-3	ROD REEL STAND, Supports Reel ON Carry-All trailer			



-	ONNECT, 1 1/2" STEEL OR ALUMINUM ROD GUID LY (complete as pictured))E
MGA-21	(Guides Rod from street down manhole to sewer)	

MGA-21	(Guides Rod from street down manhole to sewer)
	Complete 21 ft Rod Guide consisting of the following:
	MGJ-1 Rod guide Manhole Jack, Sections steel pipe with cam
	lock connections in 7', 5', 5', 3' sections and 2 ft. MRG-1 Lower
	Manhole Rigid Rod Guide, MFJ-1 Adjustable Foot Jack and
	MBJ-1 Back Jack. Each pipe Section has quick connect
	Couplings for fast assembly to varying depths.

Toll Free: (888) 873-6295

CONTINUOUS ROD, PARTS, TOOLS AND ACCESSORIES

SEWER C

MFJ



ROD C	ONNECT	ING & HANDLING TOOLS		
5/16"	3/8"		5/16"	3/8"
MAT-1	MAT-18	ASSEMBLY WRENCH, USED FOR TIGHTENING ROD CONNECTION		
MAH-1	MAH-18	ASSEMBLY TURNING HANDLE, TO STEADY RODS WHILE CONNECTING		
MPU-1	MPU-18	PICK-UP TOOL FOR SECTIONAL RODS		
MPT-1	MPT-18	PULL OUT TOOL FOR RODS- PUSH/PULL TOOL		
MPT-2	MPT-28	PULL-OUT TURNING HANDLE- PUSH/PULL/TURN		
MBH-1	MBH-18	BAR TURNING HANDLE - SHORT MANUAL TURNS		
MRP-1		ROUND ROD PULLER 1/4" TO 3/8" RODS		
MRP-2		ROD PULLER HITCH		

TOOL		IGS FOR 5/16" - 3/8" RODS		
5/16"	3/8"		5/16"	3/8"
SBC-5	SBC-3	SQUARE BAR CORKSCREW COUPLINGS		
RSC-5	RSC-3	ROOT SAW COUPLING WITH SIDE BOLT		
RAC-5	RAC-3	3" AND 4" AUGER COUPLINGS WITH SIDE BOLT		
RAC-5U	RAC-3U	5" AND UP AUGER COUPLING WITH SIDE BOLT		
MWR-1	MWR-48	WINTERS DOUBLE ROOT SAW COUPLING		



MGJ

MRG

(115)



RSC


SBC

MWR

(117)

MANUAL 1/4" X 6' PLUMBERS RODS & TOOLS





LXGIGIE!

SEWER CLEANING TOOL

MA



118					
	"B" P	LUMBERS SET FOR 106' STRAIGH	T RUNS		
	IN SMALL DIA. PIPE				
	PB	COMPLETE NO. 5 SET INCLUDES THE FOLLO	WING:		
		17 EACH OF 1/4" X 6' RODS COMPLETE			
		1 EACH OF P5-1 ROD FRAME			
		1 EACH OF P5-2 2" CORKSCREW			
		1 EACH OF P5-3 4" DOUBLE CORKSCREW			
		1 EACH OF P5-4 4" CORKSCREW			
		1 EACH OF P5-5 ROOT CUTTER			
		1 EACH OF P5-6 SPEAR HEAD			
		1 EACH OF P5-7 PICK UP TOOL			
		1 EACH OF P5-8 ASSEMBLY TOOL			
		1 EACH OF P5-9 ELECTRIC DRILL ADAPTER			
		1 EACH OF P5-10 TURNING HANDLE			
		PRICE FOR COMPLETE NO. 5 SET			



PB-10

119			
	PB-1	1/4" X 6' RODS COMPLETE	
	PB-2	PICK UP TOOL	
	PB-3	4" CORKSCREW	
	PB-4	2" CORKSCREW	
	PB-5-3	3" ROOT CUTTER	
	PB-5-4	4" ROOT CUTTER	
	PB-6	SPEAR HEAD	
	PB-7	ASSEMBLY TOOL	
	PB-8	TURNING HANDLE	
	PB-9	4" TAPERED CORKSCREW (NOT INCLUDED IN SET)	
	PB-10	2" TAPERED CORKSCREW (NOT INCLUDED IN SET)	

MANUAL 1/4" X 6' PLUMBERS RODS & TOOLS

120

121

	NO. "5" SET, 110' WITH SPRING LEADERS FOR LINES WITH BENDS		
P-5	COMPLETE NO. 5 SET INCLUDES THE FOLLOWI	NG:	
	17 EACH OF 1/4" X 6' RODS COMPLETE		
	1 EACH OF P5-1 ROD FRAME		
	1 EACH OF P5-2 2" CORKSCREW		
	1 EACH OF P5-3 4" DOUBLE CORKSCREW		
	1 EACH OF P5-4 4" CORKSCREW		
	1 EACH OF P5-5 ROOT CUTTER		
	1 EACH OF P5-6 SPEAR HEAD		
	1 EACH OF P5-7 PICK UP TOOL		
	1 EACH OF P5-8 ASSEMBLY TOOL		
	1 EACH OF P5-9 ELECTRIC DRILL ADAPTER		
	PRICE FOR COMPLETE NO. 5 SET		



Senne Trool.

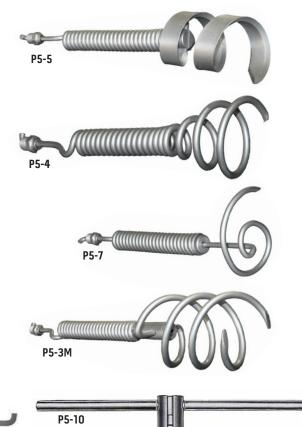
SEWER CL





P5-13	1/4" X 6' ROD COMPLETE	
P5-1	ROD FRAME	
P5-2 2"	CORKSCREW	
P5-3 4"	DOUBLE CORKSCREW	
P5-4 4"	CORKSCREW	
P5-5-2	2" ROOT CUTTER	
P5-5-3	3" ROOT CUTTER	
P5-5-4	4" ROOT CUTTER	
P5-6	SPEAR HEAD	
P5-7	PICK UP TOOL	
P5-8	ASSEMBLY TOOL	
P5-9	ELECTRIC DRILL ADAPTER	
P5-10	PULL OUT / TURNING HANDLE (HEX CENTER)	

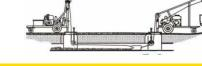
P5-8



P5-9

MAX-LIRE SEVER CLEANING TOOLS

MAX-LIFE BUCKET MACHINES





122



IU H.P. GAS	OLINE ENGINE MODELS	
MPI-10	PULL IN MACHINE WITH 78" SHORT FRAME NO TOOL BOX	
MLT-10	TRUCK LOADER MACHINE FOR 6" TO 22" BUCKETS	

18 H.P. GASOLINE ENGINE MODELS

MPI-18	PULL IN MACHINE WITH 78" SHORT FRAME NO TOOL BOX	
MLT-18	TRUCK LOADER MACHINE FOR 6" TO 22" BUCKETS	
MLT-18HD	HEAVY DUTY TRUCK LOADER FOR 6" TO 24" BUCKETS	



30 H.P. GASOLINE ENGINE MODELS

MPI-30	PULL IN MACHINE WITH LONG FRAME NO TOOL BOX	
MLT-30	TRUCK LOADER MACHINE FOR 6" TO 22" BUCKETS	
MLT-30HD	HEAVY DUTY TRUCK LOADER FOR 6" TO 30" BUCKETS	

65 H.P. DIESEL ENGINE MODELS

MPI-20D	PULL IN MACHINE WITH 78" SHORT FRAME NO TOOL BOX	
MLT-20D	TRUCK LOADER MACHINE FOR 6" TO 22" BUCKETS	
MLT-20HD	HEAVY DUTY TRUCK LOADER FOR 6" TO 30" BUCKETS	





LARGE TRUCK LOADER

BUCKET MACHINES (HYDRAULIC)

30 H.P. GASOLINE ENGINE MODELS

MPI-30	PULL IN MACHINE WITH 78" SHORT FRAME NO TOOL BOX	
MLT-30	TRUCK LOADER MACHINE FOR 6" TO 24" BUCKETS	
MLT-30HD	HEAVY DUTY TRUCK LOADER FOR 6" TO 30" BUCKETS	

37 H.P. GASOLINE ENGINE MODELS

MPI-37	PULL IN MACHINE WITH 78" SHORT FRAME NO TOOL BOX	
MLT-37	TRUCK LOADER MACHINE FOR 6" TO 24" BUCKETS	
MLT-37HD	HEAVY DUTY TRUCK LOADER FOR 6" TO 30" BUCKETS	

65 H.P. DIESEL ENGINE MODELS

MPI-65	PULL IN MACHINE WITH 78" SHORT FRAME NO TOOL BOX	
MLT-65	TRUCK LOADER MACHINE FOR 6" TO 22" BUCKETS	
MLT-65HD	HEAVY DUTY TRUCK LOADER FOR 6" TO 30" BUCKETS	

MAX-LIFE BUCKET MACHINES

BUCKET MACHINE OPTIONS	
	PER MACHINE
THREE SPEED AUTOMOTIVE TYPE TRANSMISSION	
2-SPEED HYDRAULIC OPTION	
HYDRAULIC CONTROLLED LIFT LEGS (2 EACH PER MACH)	
SPRING LOADED ANTI-BACKLASH UPPER ROLLER	
BUCKET ARM AND CHAIN FOR MANUAL DUMPING	
ENGINE SHIELD COVER FOR TRUCK LOADER	
WRENCH TOOL BOX WITH HINGED LID AND PADLOCK	
PINTLE RING HITCH MOUNTED	
6-PLY RATED TIRES IN LIEU OF 4 PLY	
70 AMP BATTERY	
LARGER THAN 600CCA BATTERY	
BUCKET LOCATION METER	
ENGINE OIL PRESSURE GAUGE	
EMERGENCY CRANK HANDLE	
STOP DIRECTIONAL TAIL LIGHTS	
SAFETY CHAINS	
FENDERS	
ELECTRIC BRAKES	
ROTATING BEACON	
TACHOMETER	
BATERY BOX	
HOUR METER	
VOLTAGE METER	
KEY IGNITION	
OVERNIGHT DRUM	
1/2" PREFORMED WIRE ROPE WITH HEMP CENTER (PER FT)	
1/4" PLOW STEEL OVERNIGHT CABLE (PER FT)	
SCROLL	

124

MAX-LIFS

MAX-LIFE BUCKET MACHINES

SEWER GLEANING TOOLS

X-GUEE

MA

125	HEAVY I	DUTY BUCKETS
	MB-6	HEAVY DUTY BUCKET FOR 6" PIPE
	MB-8	HEAVY DUTY BUCKET FOR 8" PIPE
	MB-10	HEAVY DUTY BUCKET FOR 10" PIPE
	MB-12	HEAVY DUTY BUCKET FOR 12" PIPE
	MB-15	HEAVY DUTY BUCKET FOR 15" PIPE
	MB-18	HEAVY DUTY BUCKET FOR 18" PIPE
	MB-22	HEAVY DUTY BUCKET FOR 22" PIPE
	MB-24	HEAVY DUTY BUCKET FOR 24" PIPE
МВ	MB-30	HEAVY DUTY BUCKET FOR 30" PIPE
	MB-36	HEAVY DUTY BUCKET FOR 36" PIPE

125	HEAVY [OUTY PULL TYPE PORCUPINES
	MPP-6	HEAVY DUTY PULL TYPE PORCUPINE FOR 6" PIPE
	MPP-8	HEAVY DUTY PULL TYPE PORCUPINE FOR 8" PIPE
AL 16 12	MPP-10	HEAVY DUTY PULL TYPE PORCUPINE FOR 10" PIPE
Son N 12 mg man	MPP-12	HEAVY DUTY PULL TYPE PORCUPINE FOR 12" PIPE
	MPP-15	HEAVY DUTY PULL TYPE PORCUPINE FOR 15" PIPE
	MPP-18	HEAVY DUTY PULL TYPE PORCUPINE FOR 18" PIPE
	MPP-20	HEAVY DUTY PULL TYPE PORCUPINE FOR 20" PIPE
	MPP-22	HEAVY DUTY PULL TYPE PORCUPINE FOR 22" PIPE
	MPP-24	HEAVY DUTY PULL TYPE PORCUPINE FOR 24" PIPE
МРР	MPP-30	HEAVY DUTY PULL TYPE PORCUPINE FOR 30" PIPE
	MPP-36	HEAVY DUTY PULL TYPE PORCUPINE FOR 36" PIPE



MAX-LIFE BUCKET MACHINES

MAX-LIPS

BUCKET	MACHINE ACCESSORIES		
MSH-8	SURFACE HUNG MANHOLE ROLLER & YOKE 8"		
MSH-12	SURFACE HUNG MANHOLE ROLLER & YOKE 12"		
MSH-15	SURFACE HUNG MANHOLE ROLLER&YOKE 15"		
MSH-15W	SURFACE HUNG MANHOLE ROLLER & YOKE 15" WIDE FLANGE		
SHP-1	SURFACE HUNG PLATFORM VICE PIPE HOLDER		
MMR-8	8" ROLLER WITH JACKS (TRENCH TYPES)		
MMR-12	12" ROLLER WITH JACKS (TRENCH TYPES)		
MMR-15	15" ROLLER WITH JACKS (TRENCH TYPES)		
MMR-15W	15" ROLLER WITH WIDE FLANGE INCL. TRENCH JACKS		
SJR-1	ADJUSTABLE SLANT JACK		
SJR-1H	HEAVY DUTY SLANT JACK WITH WIDE ROLLER		
BF-22	BUCKET LEADER FOR BUCKETS UP TO 22"		
BF-24	BUCKET LEADER FOR BUCKETS 24" AND UP		
HH-1	SHORT HAND HOOKS		
HH-2	LONG HAND HOOKS		
SH-3	BALL BEARING SWIVEL WITH EYE AND SHACKLE		
SH-3A	BALL BEARING SWIVEL WITH DOUBLE EYE		
Note: Please deduct \$200.00 from any roller and yoke if only the roller is needed.			



NOTES

Toll Free: (888) 873-6295 • www.flexmax.com

IN MEMORY OF



Neil McDowell

This catalog is dedicated to our founder and President Neil McDowell, who at the young age of 95, passed away in December of 2011. Neil came to work every day and was very involved in the continued growth of Max-Life. He reminded everyone of us that we make quality tools and equipment for our customers and also ensured outstanding customer service came with our products. Neil's visions will be carried on by those who respected him and worked side by side with him.

EQUIPMENT | TOOLS | ACCESSORIES



Max-Life Manufacturing Corp.

11580 Seaboard Circle • Stanton, CA 90680 Toll Free: (888) 873-6295 • (714) 898-4830 • Fax: (714) 897-2810

www.flexmax.com